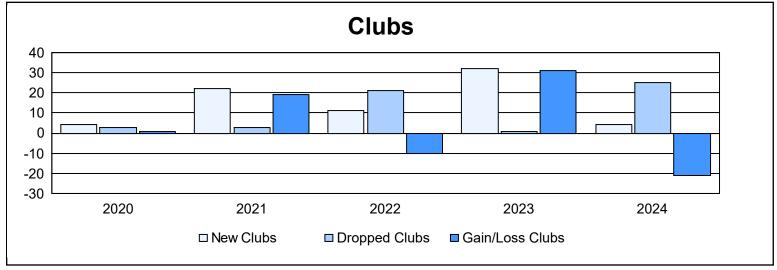
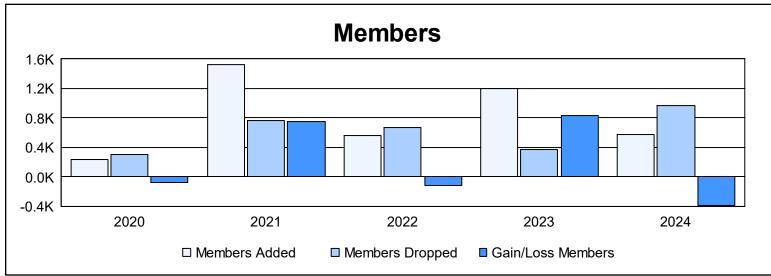
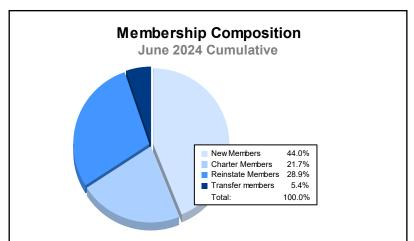
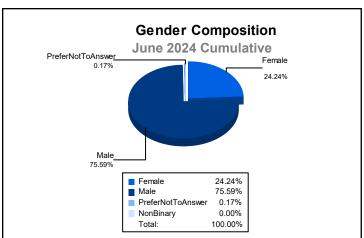
District 315B3 As of June 2024 Cumulative

Year	New Clubs	Dropped Clubs	Gain/ Loss Clubs	New Members	Charter Members	Reinstate Members	Transfer Members	Total Member Added	Total Members Dropped	Gain/ Loss Members
2019-2020	4	3	1	85	110	23	14	232	306	-74
2020-2021	22	3	19	763	594	48	119	1,524	767	757
2021-2022	11	21	-10	219	304	31	7	561	676	-115
2022-2023	32	1	31	410	716	69	6	1,201	370	831
2023-2024	4	25	-21	253	125	166	31	575	963	-388
Average	15	11	4	346	370	67	35	819	616	202









MBR0065 Page 2 of 2 8/14/2024 5:23:46PM